Assembly Instructions

K: 43535958/ T: 70929720 LYNN SHOE BACK BENCH

CARE INSTRUCTIONS:

WIPE CLEAN WITH A SOFT CLOTH. NEVER USE SCOURERS, ABRASIVES OR CHEMICAL SOLVENTS, KEEP AWAY FROM MOISTURE AND DIRECT SUNLIGHT. STORE IN ADRY PLACE, FOR INDOOR USE ONLY.

WARNING:

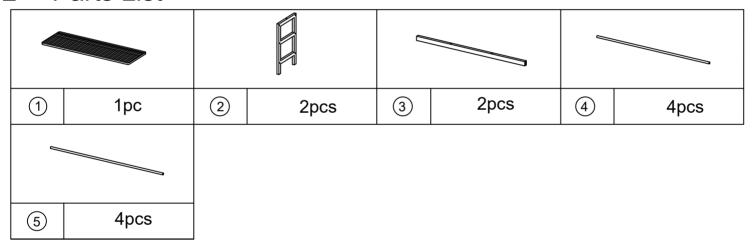
DO NOT STAND OR LEAN ON THE UNIT. DO NOT USE THIS UNIT AS A STEP LADDER. ENSURE THIS UNIT IS USED ONLY ON A FLAT SURFACE. DO NOT USE THIS UNIT UNLESS ALL BOLTS AND SCREWS ARE FIRMLY SECURED. DO NOT PLACE HOT OBJECTS SUCH AS COFFEE CUPS DIRECTLY ON THE SURFACE OF THIS FURNITURE ITEM. THIS ITEM IS FOR STORAGE PURPOSES ONLY. CONTAINS SMALL PARTS. IT IS TO BE ASSEMBLED BY AN ADULT. FAILURE TO FOLLOW THESE WARNINGS COULD RESULT IN SERIOUS INJURY.

MAXIMUM SAFE LOAD: SEAT:100KG, EACH SHELF: 5KG.

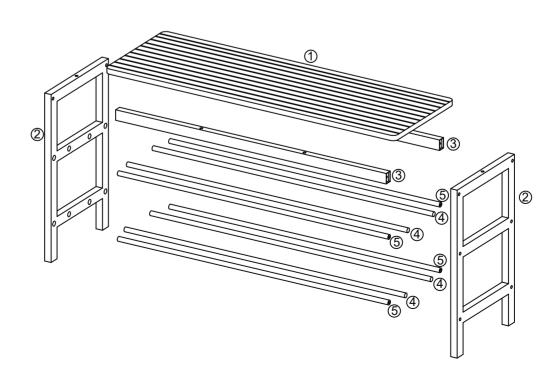
4	 1					
1		rai	Nai	ra	I i	ct
			M			_
	•	•	/ V CA		_	-

	Α	6x40mm	10pcs	В	6x12mm	8pcs	С	1pc
	D	4mm	1рс					

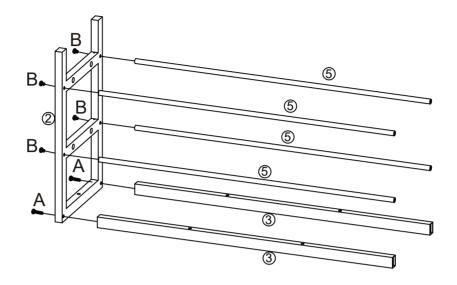
2 Parts List

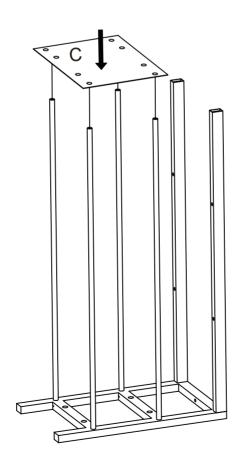


3

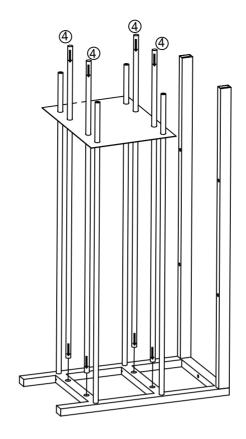


STEP 1 A - ← × 2 B - • × 4

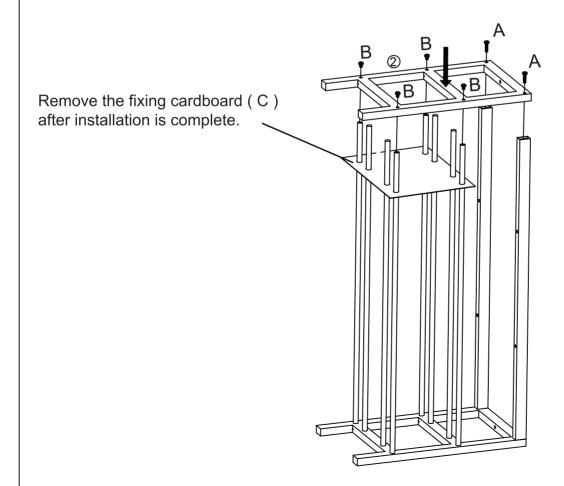




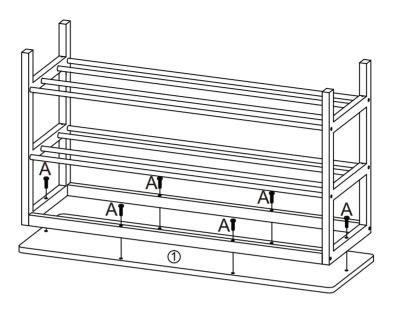
STEP 3



STEP 4 A - ► × 2 B - • × 4



STEP 5 **A** -**►**× 6



STEP 6

